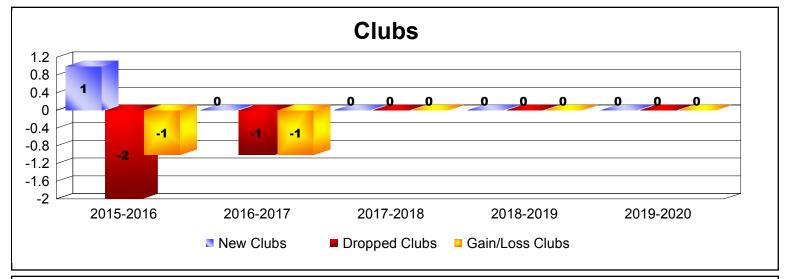
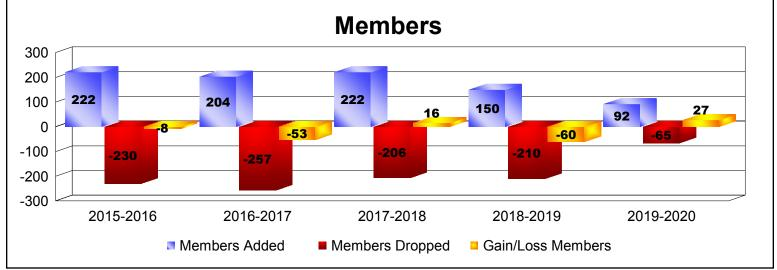
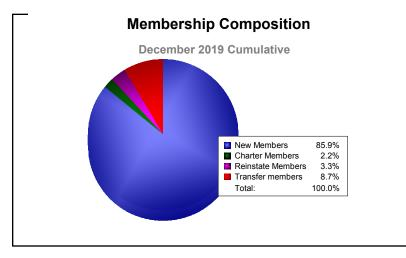
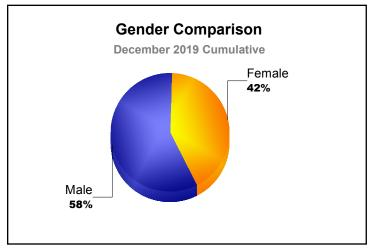
District 201Q4 As of December 2019 Cumulative

Year	New Clubs	Dropped Clubs	Gain/ Loss Clubs	New Members	Charter Members	Reinstate Members	Transfer Members	Total Member Added	Total Members Dropped	Gain/ Loss Members
2015-2016	1	-2	-1	164	30	7	21	222	-230	-8
2016-2017	0	-1	-1	158	19	6	21	204	-257	-53
2017-2018	0	0	0	198	2	4	18	222	-206	16
2018-2019	0	0	0	119	5	5	21	150	-210	-60
2019-2020	0	0	0	79	2	3	8	92	-65	27
Average	0	-1	0	144	12	5	18	178	-194	-16









MBR0065 Page 1 of 1 1/6/2020 4:32:51AM